

BIG DATA: TECHNOLOGIES AND APPLICATIONS

C13 MongoDB

Il-Yeol Song, Ph.D.
College of Computing & Informatics
Drexel University
Philadelphia, PA 19104



Contents

- Introduction to MongoDB
- MongoDB Structure
 - Collection and Documents
- MongoDB Syntax Rules
- CRUD Operations in MongoDB
 - Create/Insert
 - Read with find()
 - Update
 - Update and Replace
 - Delete
- Pattern Matching



Il-Yeol Song, Ph.D.

| 2

MongoDB Introduction

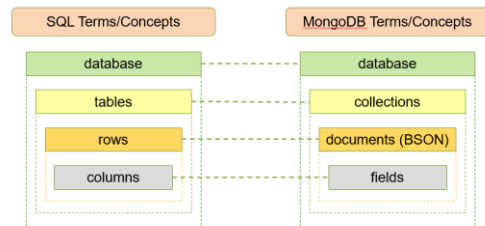
- MongoDB is from “Humongous”
- A document-based NoSQL database by MongoDB, Inc.
 - Documents are stored as JSON files, this makes it easier to read and manipulate using different programming languages.
 - Schemaless
- Released in 2009.
- Within MongoDB
 - **Data** is stored in **documents** in JSON.
 - **Documents** of a similar type are stored in **collections**.
 - Related **collections** are stored in a **database**.



Il-Yeol Song, Ph.D.

| 3

RDBMS and MongoDB



Il-Yeol Song, Ph.D.

| 4

JSON

- JavaScript Object Notation (JSON) – data interchange format used to represent data as a logical object.
- Every JSON document requires an object ID.
- **Object** is enclosed by a pair of curly brackets {K:V}
- Array is enclosed by []
- Example:

```
{_id: 101, title: "Database Systems", author: ["Coronel", "Morris"]}
```

```
{
  _id: 101,
  title: "Database Systems",
  author: ["Coronel", "Morris"]
}
```

Il-Yeol Song, Ph.D.

| 5

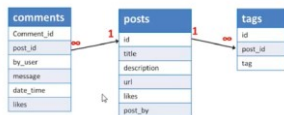
NoSQL databases sacrifice redundancy to improve scalability

```
{
  _id: 101,
  title: "Database Systems",
  author: {
    {
      name: "Coronel",
      email: "ccoronel@mtsu.edu",
      phone: "6155551212"
    },
    {
      name: "Morris",
      email: "smorris@mtsu.edu",
      office: "301 Codd Hall"
    }
  },
  publisher: {
    name: "Cengage",
    address: {
      street: "500 Topbooks Avenue",
      city: "Boston",
      state: "MA"
    }
  }
}
```

Il-Yeol Song, Ph.D.

| 6

MongoDB represent Aggregated Objects



Using RDBMS

```

{
  _id: POST_ID,
  title: TITLE_OF_POST,
  description: POST_DESCRIPTION,
  by: POST_BY,
  url: URL_OF_POST,
  tags: [ TAG1, TAG2, TAG3 ],
  likes: TOTAL_LIKES,
  comments: [
    {
      user: 'COMMENT_BY',
      message: TEXT,
      dateCreated: DATE_TIME,
      like: LIKES
    },
    {
      user: 'COMMENT_BY',
      message: TEXT,
      dateCreated: DATE_TIME,
      like: LIKES
    }
  ]
}

```

Using MongoDB

Il-Yeol Song, Ph.D

7

Syntactic Rules in MongoDB

- MongoDB is **Case-Sensitive** – Capitalization matters.
- Semi-colons are not required.
- All string data** being saved should be in **double quotes**.
- Commands are **space-independent**.

Example:-

```

> db.Employee.update(
... { "Employeeid" : 2 },
... { $set: { "Employeeid" : "NewMartin" } });

```

The compiler ignores spaces

```

//Retrieve comments by user
db.comments.find({'_userid' : someUserId})

```

- Comments are indicated by //
- Data is displayed in the order of insertion order.
- The field names **cannot** start with the \$ character.
- The field names **cannot** contain the . character.

Il-Yeol Song, Ph.D

8

Create a Database

- Database** – It is a container for collections. A MongoDB server can store multiple databases. Each database has its own group of files.
- Create a database command – “use”**
 - Creates a new database if a database in that name doesn't exist. Once created, it switches to the created database.

use <database_name>

```

> use EmployeeDB
Output - Database is created
switched to db EmployeeDB

```

- Databases can be displayed by “show dbs” command.

Il-Yeol Song, Ph.D

9

“show dbs” Command

- To retrieve the list of databases available on the server, type the command – **show dbs**
- After the installation of the software, MongoDB only includes an admin and a local database.

```

mongo
> show dbs
admin 0.000GB
local 0.000GB
>

```

- Admin Database** – Records data on database administration issues like users, roles, and privileges for the databases hosted on the server.
- Local Database** – Stores data about the server's start-up process and the server's role in sharding operations.
- The Admin and Local database will not store any end-user data.
- Note:-** use method **db.getName()** to display the database being used.

Il-Yeol Song, Ph.D

10 | 10

Create a Collection

- To create a collection, use createCollection() method:


```
createCollection("collectionName")
```
- Use the **db** variable with the above method
- Example –


```
db.createCollection("newproducts")
```

 - Creates a collection named “newproducts” inside the previously defined demo database.

```

> use demo
switched to db demo
> db.createCollection("newproducts")
{ "ok" : 1 }

```

- Collections can be displayed by “show collections” command.

```

> show collections
newproducts

```

Il-Yeol Song, Ph.D

11

Dropping a Collection

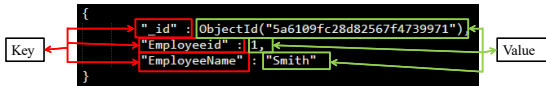
- To drop a collection, we use the method – **drop()**
- This method is used to delete all the documents present in the collection as well as any indexes that have been created with that collection.
- Example:-
 - Removes the collection “newproducts” along with all its documents:
 - db.newproducts.drop()**
 - Delete all the documents in the collection
 - db.newproducts.remove({})**

Il-Yeol Song, Ph.D

12 | 12

Common Terms in MongoDB

- Field – A key-value pair in a document is denoted as a field. All key names may optionally have quotes, while text data entered as value should be written in double quotes.



- _id**
 - A mandatory field for every document.
 - Serves as the **primary key** of the document.
 - Its value must be unique in the collection.
 - If you do not assign a value to this variable, MongoDB will automatically assign a value.

CRUD Operations

- Create
 - `db.collection.insert(<document>)`
 - `db.collection.insertOne(<document>)`
 - `db.collection.insertMany([{d1}, {d2}..., {d3}])`
- Read
 - `db.collection.find(<query>, <projection>)`
 - `db.collection.findOne(<query>, <projection>)`

CRUD Operations

- Update
 - `db.collection.update(<query>, <update>, <options>)`
 - `db.collection.updateOne(<query>, <update>, <options>)`
 - `db.collection.updateMany(<query>, <update>, <options>)`
 - `db.collection.replaceOne(<query>, <replacement>, <options>)`
- Delete
 - `db.collection.remove(<query>, <justOne>)`
 - `db.collection.deleteOne(<query>, <options>)`
 - `db.collection.deleteMany(<query>, <options>)`
 - `db.collection.deleteMany({})` //delete all documents

CRUD example

```
> db.user.insert({
  first: "John",
  last: "Doe",
  age: 39
})
```

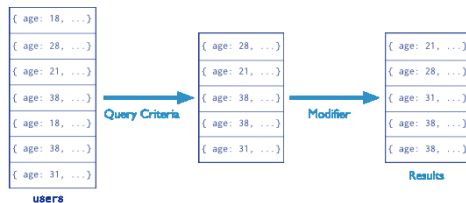
```
> db.user.find()
{
  "_id": ObjectId("51..."),
  "first": "John",
  "last": "Doe",
  "age": 39
}
```

```
> db.user.update(
  { "_id": ObjectId("51...") },
  { $set: {
    age: 40,
    salary: 7000
  } })
```

```
> db.user.remove(
  { "first": /^J/ })
```

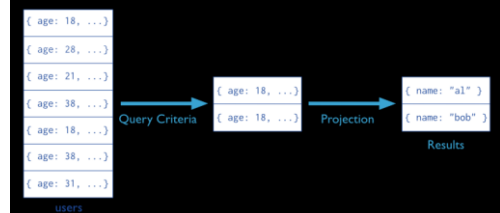
Query Statements

Collection Query Criteria Modifier
`db.users.find({ age: { $gt: 18 } }).sort({age: 1})`



Projections

Collection Query Criteria Projection
`db.users.find({ age: 18 }, { name: 1, _id: 0 })`



CREATE Operation: Inserting documents

- Use the method:
 - `db.<<collectionName>>.insert({document})`
 - `db.<<collectionName>>.insertOne({document})`
 - `db.<<collectionName>>.insertMany([{document1}, {document2}])`
- Example:-

```
db.users.insertOne(  ← collection
{
  name: "sue",        ← field: value
  age: 26,            ← field: value
  status: "pending"   ← field: value
})                    } document
```

```
>>> db.emp.insert({id: 1, name: "Song"})
WriteResult({ "nInserted" : 1 })
>>>
```

Il-Yeol Song, Ph.D

| 19

Inserting Multiple documents

- Use the method – `insertMany([d1, {d2}..., {dn}])`
- Example:-

```
db.inventory.insertMany([
  { item: "journal", qty: 25, tags: ["blank", "red"], size: { h: 14, w: 21, uom: "cm" } },
  { item: "mat", qty: 85, tags: ["gray"], size: { h: 27.9, w: 35.5, uom: "cm" } },
  { item: "mousepad", qty: 25, tags: ["gel", "blue"], size: { h: 19, w: 22.85, uom: "cm" } }
])
```

Il-Yeol Song, Ph.D

| 20

SQL and MongoDB: CREATE/INSERT

```
CREATE TABLE users (
  id MEDIUMINT NOT NULL
  AUTO_INCREMENT,
  user_id Varchar(30),
  age Number,
  status char(1),
  PRIMARY KEY (id)
)
```

Implicitly created on first `insert` operation. The primary key `_id` is automatically added if `_id` field is not specified.

```
db.users.insert( {
  user_id: "abc123",
  age: 55,
  status: "A"
} )
```

However, you can also explicitly create a collection:

```
db.createCollection("users")
```

```
db.people.insertOne(
  { user_id: "bcd001", age: 45, status: "A" }
)
```

Il-Yeol Song, Ph.D

| 21

READ with find() method

- Syntax - `find(<query>, <projection>)`
 - Both objects are optional
 - If only one object parameter is written, MongoDB assumes it belongs to the *query* object parameter
 - `<query>` is the same as **WHERE** clause
 - `<projection>` is the same as **SELECT** clause
 - `find(<WHERE>, <SELECT>)`
 - When the query object is not needed but projection object is needed, an empty object must be used as a query object
- Retrieve the display field of every document
SELECT display FROM patron;
`db.patron.find({}, {display:1, _id:0})`

Il-Yeol Song, Ph.D

| 22

READ with find() method

- Syntax - `find(<query>, <projection>)`

```
db.users.find(
  { age: { $gt: 18 } },  ← collection
  { name: 1, address: 1 } ← query criteria
).limit(5)              ← projection
                        ← cursor modifier
```
- The value with each key in the projection object is either the value 0 or 1.
 - '1' –the key:value pair should be included in the results.
 - '0' –the key:value pair should be omitted in the results.
- Retrieve the *display* field and suppress *_id* field
SELECT display FROM patron;
`db.patron.find({}, {display:1, _id:0})`

Il-Yeol Song, Ph.D

| 23

READ with find() method: Example

```
SELECT *
FROM
  [users]
WHERE
  name = "Johan A"
```

→

```
db.users.find(
  {
    name: "Johan A"
  }
)
```

Il-Yeol Song, Ph.D

| 24

READ Operation: Document Retrieval

- To retrieve and display the documents present in the collection, use the method – **find()**
- Example:-

```
> db.products.find()
```

Output:-

```
{ "_id" : ObjectId("598e01613ae3ad8abf1b8300"), "name" : "standard desk chair",  
  "price" : 150, "brand" : "CheapCo", "type" : "chair" }
```

READ Operation: pretty() method

- To improve the readability of the retrieved document, use the method – **pretty()**
- Example:-

```
> db.products.find().pretty()
```

```
{  
  "_id" : ObjectId("598e01613ae3ad8abf1b8300"),  
  "name" : "standard desk chair",  
  "price" : 150,  
  "brand" : "CheapCo",  
  "type" : "chair"  
}
```

Example: find()

- Find display and type of “Robert Carter”
SELECT display, type FROM patron
WHERE display = “Robert Carter”;

```
db.patron.find({display: “Robert Carter”}, {display:1, type:1})
```

- Find display of “Faculty” patron without object ID

```
SELECT display FROM patron WHERE type = “faculty”;
```

```
db.patron.find({type: “faculty”}, {display:1, _id:0})
```

SQL and MongoDB: SELECT

```
SELECT * FROM users WHERE age>33  
db.users.find({age:{ $gt:33}})
```

```
SELECT * FROM users WHERE age!=33  
db.users.find({age:{ $ne:33}})
```

```
SELECT * FROM users WHERE a=1 and b='q'  
db.users.find({a:1,b:'q'})
```

```
SELECT * FROM users WHERE a=1 or b=2  
db.users.find( { $or : [ { a : 1 }, { b : 2 } ] })
```

```
SELECT * FROM foo WHERE name='bob' and (a=1 or b=2)  
db.foo.find( { name : "bob", $or : [ { a : 1 }, { b : 2 } ] })
```

```
SELECT * FROM users WHERE age>33 AND age<=40  
db.users.find({'age':{$gt:33,$lte:40}})
```

• MongoDB operators start with **\$**.
• Other Query operators:
• **\$ne**, **\$gt**, **\$gte**
\$lt, **\$lte**,
• **\$and**, **\$or**, **\$not**
• **\$exists**, and **\$regex**.

Comparison Operators

Name	Description
\$eq	Matches values that are equal to a specified value.
\$gt	Matches values that are greater than a specified value.
\$gte	Matches values that are greater than or equal to a specified value.
\$lt	Matches values that are less than a specified value.
\$lte	Matches values that are less than or equal to a specified value.
\$ne	Matches all values that are not equal to a specified value.
\$in	Matches any of the values specified in an array.
\$nin	Matches none of the values specified in an array.

<https://docs.mongodb.com/v3.0/reference/operator/query/>

Logical Operators

Name	Description
\$or	Joins query clauses with a logical OR returns all documents that match the conditions of either clause.
\$and	Joins query clauses with a logical AND returns all documents that match the conditions of both clauses.
\$not	Inverts the effect of a query expression and returns documents that do <i>not</i> match the query expression.
\$nor	Joins query clauses with a logical NOR returns all documents that fail to match both clauses.

<https://docs.mongodb.com/v3.0/reference/operator/operator/query/>

Queries Using Inequalities

Example – retrieves the display name and age from documents for patrons that are age 30 or less and sorts them in descending order of age.

```
SELECT display, age FROM patron WHERE age <= 30
ORDER BY age DESC;
```

- `db.patron.find({age: {$lte:30}}, {display:1, age:1}).sort({age: -1})`

```
db.patron.find({age: {$lte:30}}, {display:1, age:1}).sort({age: -1})
{"_id": "ObjectID('598e0649b4615ba6815141cc)", "display": "Jimmie Love", "age": 29 }
{"_id": "ObjectID('598e0649b4615ba6815141dd)", "display": "Desiree Harrington", "age": 28 }
{"_id": "ObjectID('598e0649b4615ba6815141de)", "display": "Keith Cooley", "age": 27 }
{"_id": "ObjectID('598e0649b4615ba6815141e1)", "display": "Dolly Anthony", "age": 25 }
{"_id": "ObjectID('598e0649b4615ba6815141e4)", "display": "Iva Ramos", "age": 24 }
{"_id": "ObjectID('598e0649b4615ba6815141e5)", "display": "Betsy Malone", "age": 24 }
{"_id": "ObjectID('598e0649b4615ba6815141e6)", "display": "Rena Mathis", "age": 23 }
{"_id": "ObjectID('598e0649b4615ba6815141e7)", "display": "Zach Kelly", "age": 23 }
{"_id": "ObjectID('598e0649b4615ba6815141e8)", "display": "Wilfred Fuller", "age": 23 }
{"_id": "ObjectID('598e0649b4615ba6815141e9)", "display": "Jeff Owens", "age": 23 }
{"_id": "ObjectID('598e0649b4615ba6815141e7)", "display": "Homer Goodman", "age": 23 }
{"_id": "ObjectID('598e0649b4615ba6815141eb)", "display": "Tony Niles", "age": 23 }
```

31 | 31

Combining criteria with *implicit logical and*

- Example of **implicit logical and** – finds the patrons who are under 21 years of age **and** have checked out a book published in 2017

```
▪ SELECT * FROM patron
  WHERE age < 21 AND checkout.pubyear = 2017;
```

```
▪ db.patron.find({age:{$lt:21},
  "checkouts.pubyear":2017}).pretty()
```

- A comma between two conditions is treated as an **implicit logical and**.

32 | 32

Combining criteria with both \$and and \$or

- The **\$and** and **\$or** functions can be mixed within the same query object.
- Example – retrieves the *_id*, display name, and age for patrons that either have the last name “barry” and are faculty, or have the last name “hays” and are under 30 years old.

```
▪ SELECT display, age, type FROM patron WHERE
  (lname="barry" AND type = "faculty") OR
  (lname="hays" AND age > 30);
```

```
▪ db.patron.find({$or: [
  {$and: [{lname: "barry"}, {type: "faculty"}]},
  {$and: [{lname: "hays"}, {age: {$lt: 30}}]}
]},
{display: 1, age: 1, type: 1}).pretty()
```

33 | 33

SQL and MongoDB: Aggregation: count()

```
SELECT COUNT(*)
FROM users
```

```
db.users.count()
```

```
db.users.find().count()
```

```
SELECT COUNT(user_id)
FROM users
```

```
db.users.count( { user_id: { $exists: true } } )
```

```
db.users.find( { user_id: { $exists: true } } ).count()
```

```
SELECT COUNT(*)
FROM users
WHERE age > 30
```

```
db.users.count( { age: { $gt: 30 } } )
```

```
db.users.find( { age: { $gt: 30 } } ).count()
```

34 | 34

SQL and MongoDB: Aggregation: distinct()

```
SELECT DISTINCT(status)
FROM users
```

```
db.users.distinct( "status" )
```

35 | 35

SQL and MongoDB: ORDER BY

```
SELECT *
FROM users
WHERE status = "A"
ORDER BY user_id ASC
```

In sort() method:

(-1) stands for descending order
(1) stands for ascending order

```
db.users.find( { status: "A" } ).sort( { user_id: 1 } )
```

```
SELECT *
FROM users
WHERE status = "A"
ORDER BY user_id DESC
```

```
db.users.find( { status: "A" } ).sort( { user_id: -1 } )
```

36 | 36

UPDATE Operation

- Update operations modify existing documents in a collection

- `db.collection.updateOne()`
- `db.collection.updateMany()`
- `db.collection.replaceOne()`

```
db.users.updateMany(
  { age: { $lt: 18 } },
  { $set: { status: "reject" } }
```

← collection
← update filter
← update action

SQL and MongoDB: UPDATE

```
UPDATE people
SET status = "C"
WHERE age > 25
```

```
db.people.updateMany(
  { age: { $gt: 25 } },
  { $set: { status: "C" } }
)
```

```
UPDATE users
SET age = age + 3
WHERE status = "A"
```

```
db.users.update(
  { status: "A" },
  { $inc: { age: 3 } },
  { multi: true }
)
```

```
db.users.updateMany(
  { status: "A" },
  { $inc: { age: 3 } }
)
```

DELETE Operation

- Delete operations remove documents from a single collection:

```
db.collection.remove( <query>, <justOne> )
db.collection.deleteOne( <query>, <options> )
db.collection.deleteMany( <query>, <options> )
db.collection.deleteMany({}) //delete all documents
```

- Example:

```
db.users.deleteMany(
  { status: "reject" }
```

← collection
← delete filter

SQL and MongoDB: DELETE

```
db.collection.remove( <query>, <justOne> )
db.collection.deleteOne( <query>, <options> )
db.collection.deleteMany( <query>, <options> )
db.collection.deleteMany({}) //delete all documents
```

- Remove the first document from the inventory collection where the status field equals "D":

```
db.inventory.deleteOne( { status: "D" } )
```

```
DELETE FROM users
WHERE status = "D"
```

```
db.users.remove( { status: "D" } )
```

- Remove all documents from the inventory collection where the status field equals "A":

```
db.inventory.deleteMany( { status: "A" } )
```

DELETE ALL Operation

- To delete all the documents from a collection, pass an empty filter document {} to deleteMany():
- The following example deletes all documents from the inventory collection:

```
db.inventory.deleteMany({})
```

- Using remove({})

```
> db.users.remove({})
writeResult({ "nRemoved" : 2 })
```

Pattern Matching

- MongoDB uses PCRE (Perl Compatible Regular Expression) as regular expression language
- Define the search criteria using the `$regex` operator.
- Or, use `"/pattern/"` in place of the `$regex` operator. This is known as a delimiter. We specify the pattern we are looking for in-between the delimiters.

Using regex Expression

The following regex query searches for all the posts containing string **tutorialspoint** in it:

```
>db.posts.find({post_text:{$regex:"tutorialspoint"}})
```

The same query can also be written as:

```
>db.posts.find({post_text:/tutorialspoint/})
```

Pattern Matching with wild characters

Wild Characters:

‘^’ character denotes that the string **starts with** a specific character, while ‘\$’ denotes that the string **ends with** a specific character.

- Find posts which has a tag that begins with only “tut”
`SELECT * FROM posts WHERE tags LIKE “tut%”;`
`db.posts.find({tags: {$regex: “^tut”}})`
- Find posts which ends with “MongoDB” in the post_text
`SELECT * FROM posts WHERE post_text LIKE “%MongoDB”;`
`db.posts.find({post_text: {$regex: “/MongoDB$/”}})`

SQL and MongoDB: String Manipulation

```
SELECT *
FROM users
WHERE user_id like "%bc%"
```

```
db.users.find(
  { user_id: /bc/ }
)
```

```
db.users.find( { user_id: { $regex: /bc/ } } )
```

```
SELECT *
FROM users
WHERE user_id like "bc%"
```

```
db.users.find(
  { user_id: /^bc/ }
)
```

```
db.users.find( { user_id: { $regex: /^bc/ } } )
```

Pattern Matching with Case-Sensitivity

Using regex Expression with Case Insensitive

To make the search case insensitive, we use the **\$options** parameter with value **\$i**. The following command will look for strings having the word **tutorialspoint**, irrespective of smaller or capital case:

```
>db.posts.find({post_text:{$regex:"tutorialspoint",$options:"$i"}})
```

One of the results returned from this query is the following document which contains the word **tutorialspoint** in different cases:

```
{
  "_id" : ObjectId("53493d37d852429c10000004"),
  "post_text" : "hey! this is my post on Tutorialspoint",
  "tags" : [ "tutorialspoint" ]
}
```

Pattern Matching with Wild characters

Wild Characters:

- Find posts which has a tag that begins with either “t” or “T”
`SELECT * FROM posts WHERE tags LIKE “t%”`
`OR tags LIKE “T%”;`
- MongoDB:**
`db.posts.find({tags: {$regex: /^[tT]/}})`
`db.posts.find({tags: /^t/i})`
- Find posts which ends with “MongoDB” in the post_text
`SELECT * FROM posts WHERE post_text LIKE “%MongoDB”;`
`db.posts.find({post_text: {$regex: /MongoDB$/}})`

MongoDB Reference

- MongoDB site:** Webinars, free online courses, News, etc.
<http://www.10gen.com/>
<http://www.mongodb.org/>
 - Documentation, Downloads
- Various other Database commands can be found on the following website –
<https://docs.mongodb.com/manual/reference/command/>

MongoDB Shell

The following Mongo Shell provides a cloud based MongoDB engine. You can create database, insert/update records, queries, etc.

- The below shell resets all data stored once closed.

<https://docs.mongodb.com/manual/tutorial/query-embedded-documents/>

- Copy from Notepad and paste into the shell
- Be careful about quotes
- Up arrow display the previous command